

ON-PREMISE LAUNDRY T-30 EXPRESS O-SERIES DRYER

T-30 EXPRESS 0-SERIES DRYER

DEXTER ON-PREMISE DRYER WITH TOTAL CONTROL.

On-premise laundry solutions you can depend on.

Our easy to use O-Series controls give you the precision and features you need to ensure your laundry is done properly. With innovative features, such as our patented Moisture Detection System and Fire Response System, Dexter dryers are designed to keep your laundry operating safely and efficiently.

When your business depends on clean laundry, choosing the right equipment is an important decision. Our products will provide you the efficiency, flexibility, performance, and durability you need to be confident in your choice. With lifetime technical support and an industry leading 5-year limited warranty, you can be confident that we will stand behind every dryer you invest in.

Contact your Dexter Authorized Distributor today for more details.





Dexter O-Series dryers give you Total Control over your laundry:

With a large display, streamlined interface, and multi-lingual capabilities, O-Series Controls are easy to use.

They offer ultimate cycle flexibility and easy programming with DexterLive.

The management tools allow you to monitor efficiency giving you more time to focus on your business.

MOISTURE DETECTION SYSTEM

O-Series dryers offer Moisture Detection with wireless sensing technology which reduces dry time; saving energy and prolonging the life of your linens.

FIRE RESPONSE SYSTEM

O-Series dryers offer the Dexter Fire Response System. If an unexpected rise in temperature occurs the machine will take action to protect your facility.



DURABLE:

With heavy-duty bearings in a cast iron bearing housing and a fully welded and painted cabinet, Dexter dryers are built to last.

Using proven washer-style technology, welded steel spider assemblies support the tumbler from the rear and eliminate the need for front support rollers.

RELIABLE:

Our industry leading 5-year warranty covers the trunnion, bearings, and bearing housing. A 3-year parts warranty covers the rest.

We stand behind every machine you invest in with lifetime technical support.

EFFICIENT:

Perforated tumblers, radial airflow, and the right amount of air recirculation provide maximum efficiency.





FLEXIBLE:

O-Series controls give you the precision and features you need to get your laundry done right. Plus you get the added benefit of innovative features like our Moisture Detection System and Fire Response System.

The reversible door option on all on-premise single dryers allows for a more ergonomic set up when needed.

OPTIONS:

This dryer is available as a non-reversing model.

Available with stainless or galvanized tumblers and white or stainless panels.

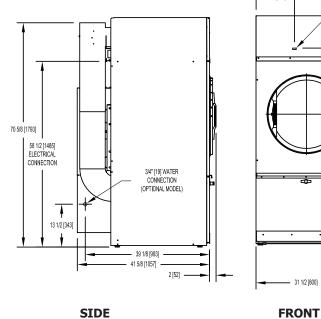
Water-equipped Fire Response System models are available.

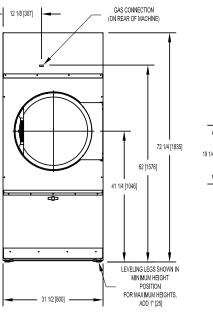
T-30 EXPRESS DRYER SPECIFICATIONS

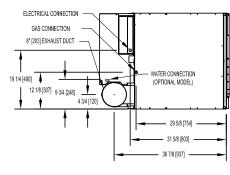
ON-PREMISE LAUNDRY

-30 EXPRESS DR	YER SPE	CIFIC
Capacity:		
Dry Weight Capacity - Ib (kg)	30	(13.6)
Cylinder Volume - cu ft (L)	11.3	(320)
Speed:		
Tumbler Speed - RPM	47	
Motor Size - hp (kW)	0.5	(0.38)
Airflow:		
60 Hz Model - cfm (M3/min)	830	(23.5)
50 Hz Model - cfm (M3/min)	690	(19.5)
Dimensions:		
Cabinet Height - in (cm)	72 1/4	(183.5
Cabinet Width - in (cm)	31 1/2	(80)
Cabinet Depth - in (cm)	41 3/4	(106)
Door Opening - in (cm)	22 5/8	(57.5)
Floor to Door Bottom - in (cm)	28 3/4	(73)
Cylinder Diameter - in (cm)	30	(76.2)
Cylinder Depth - in (cm)	27 1/2	(69.9)
Lint Screen Area - sq in (sq cm)	515	(3323)
Weight:		
Net Weight - Ib (kg)	454	(205.9
Shipping Information:		
Shipping Weight - Ib (kg)	499	(226.3
Shipping Height - in (cm)	77 1/4	(196.2
Shipping Width - in (cm)	32 3/4	(83.2)
Shipping Depth - in (cm)	45 1/2	(115.6

Gas Supply Connection - in (mm)		1/2	(12.7)	
Natural Gas Supply (Water Column) - in (cm)		5-10	(12.7 - 25	
LP Gas Supply (Water Column) - in (cm)		11 1/2 - 13 1/2	`	
Gas U	sage (Gas Models Only):			
60Hz Model - BTU/hr (kW)		90,000	(26.4)	
50Hz Model - BTU/hr (kW)		74,000	(21.7)	
Electri Gas Mo	cal Requirements: odels:			
Model	Volts / Hz / Phase / Wiring Circuit Breake	r / Running Amps / Wir	e Size / Reve	
-15	208-240 / 60 / 1 / 2 wire + ground	15/5.1/#12/N	15 / 5.1 / #12 / Non-Rev	
-15	120 / 60 / 1 / 2 wire + ground	15 / 9.6 / #12 / Non-Rev		
-39	230 / 50 / 1 / 2 wire + ground	10 / 5.1 / 2.1 mr	10 / 5.1 / 2.1 mm ² / Non-Rev	
Installa	ation Recommendations:			
Minimum Clearance Between Machines - in(cm)		0	(0)	
Minimum Clearance Behind Machines - in (cm)		18	(45.7)	
Make-Up Air Required - sq ft (sq cm)		1	(929)	
Exhaust Size - in (cm)		8	(20.3)	
Max. Exhaust Back Pressure (Water Column) - in (m		mm) 0.3	(7.6)	
Recorr	nmended Exhaust Length - ft (m) & 2 elbows	5 14	(4.3)	
Water	Requirements for Fire Response Models:	:		
Water	Inlet Size - in (mm)	3/4	(19)	
Pressu	re (min/max) - psi (kPa)	40-120	(276-827)	







ТОР

Due to continuous product improvements specifications are subject to change, please consult the installation manual for the most accurate information. *Agency approvals may vary depending on the machine configuration, consult Dexter Laundry or your Dexter Authorized Distributor for details. Part #0995-113-051 Rev - 07/01/2018